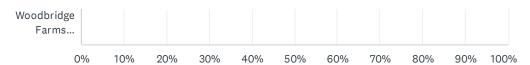
# Q1 What school does your child currently attend?If you have more than one child attending an EIPS school or a child who attends classes at more than one EIPS school, complete this survey for each one.

Answered: 19 Skipped: 0

	,	4115Wele	u. 19	Skippe	u. U		
A.L. Horton Elementary							
Ardrossan Elementary							
Ardrossan Junior Senio							
Bev Facey Community High							
Brentwood Elementary							
Bruderheim School							
Clover Bar Junior High							
Davidson Creek Elementary							
École Campbelltown							
École Parc Élémentaire							
F.R. Haythorne Junior High							
Fort Saskatchewan							
Fort Saskatchewan							
Fort Saskatchewan							
Fultonvale Elementary							
Glen Allan Elementary							
Heritage Hills Elementary							
Ismac Mawat							

Sames Mowar Elementary					
Lakeland Ridge					
Lamont Elementary					
Lamont High					
Mills Haven Elementary					
Mundare School					
Next Step Fort Saskatchewan					
Next Step Sherwood Park					
Next Step Vegreville					
Pine Street Elementary					
Rudolph Hennig Junior High					
Salisbury Composite High					
Sherwood Heights Juni					
SouthPointe School					
Strathcona Christian					
Strathcona Christian					
Uncas Elementary					
Vegreville Composite High					
Wes Hosford Elementary					
Westboro Elementary					
Win Ferguson Elementary					

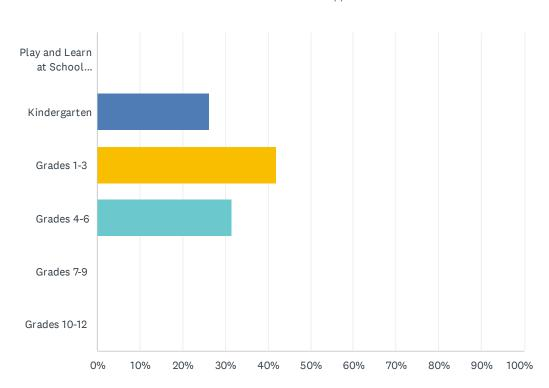


ANSWER CHOICES	RESPONSES	
A.L. Horton Elementary	0.00%	0
Ardrossan Elementary	0.00%	0
Ardrossan Junior Senior High	0.00%	0
Bev Facey Community High	0.00%	0
Brentwood Elementary	0.00%	0
Bruderheim School	0.00%	0
Clover Bar Junior High	0.00%	0
Davidson Creek Elementary	0.00%	0
École Campbelltown	0.00%	0
École Parc Élémentaire	0.00%	0
F.R. Haythorne Junior High	0.00%	0
Fort Saskatchewan Christian	0.00%	0
Fort Saskatchewan Elementary	0.00%	0
Fort Saskatchewan High	0.00%	0
Fultonvale Elementary Junior High	0.00%	0
Glen Allan Elementary	0.00%	0
Heritage Hills Elementary	0.00%	0
James Mowat Elementary	0.00%	0
Lakeland Ridge	0.00%	0
Lamont Elementary	0.00%	0
Lamont High	0.00%	0
Mills Haven Elementary	0.00%	0
Mundare School	0.00%	0
Next Step Fort Saskatchewan	0.00%	0
Next Step Sherwood Park	0.00%	0
Next Step Vegreville	0.00%	0
Pine Street Elementary	0.00%	0
Rudolph Hennig Junior High	0.00%	0
Salisbury Composite High	0.00%	0
Sherwood Heights Junior High	0.00%	0
SouthPointe School	0.00%	0
Strathcona Christian Academy Elementary	0.00%	0

Strathcona Christian Academy Secondary Uncas Elementary	0.00% 	0 19
Vegreville Composite High	0.00%	0
Wes Hosford Elementary	0.00%	0
Westboro Elementary	0.00%	0
Win Ferguson Elementary	0.00%	0
Woodbridge Farms Elementary	0.00%	0
TOTAL		19

### Q2 What grade is your child currently in?

Answered: 19 Skipped: 0



ANSWER CHOICES	RESPONSES	
Play and Learn at School (PALS)	0.00%	0
Kindergarten	26.32%	5
Grades 1-3	42.11%	8
Grades 4-6	31.58%	6
Grades 7-9	0.00%	0
Grades 10-12	0.00%	0
TOTAL		19

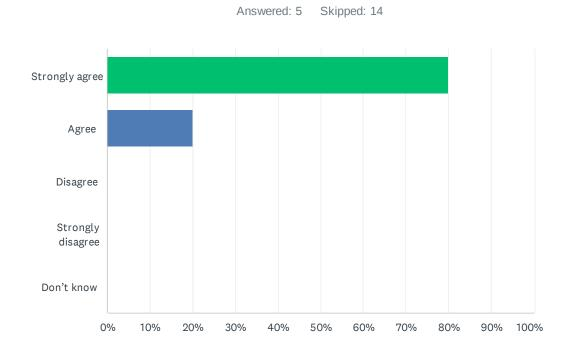
# Q3 As a result of being in the Play and Learn at School (PALS) program, my child's demonstrating growth in their development.

Answered: 0 Skipped: 19

#### ▲ No matching responses.

ANSWER CHOICES	RESPONSES	
Strongly agree	0.00%	0
Agree	0.00%	0
Disagree	0.00%	0
Strongly disagree	0.00%	0
Don't know	0.00%	0
TOTAL		0

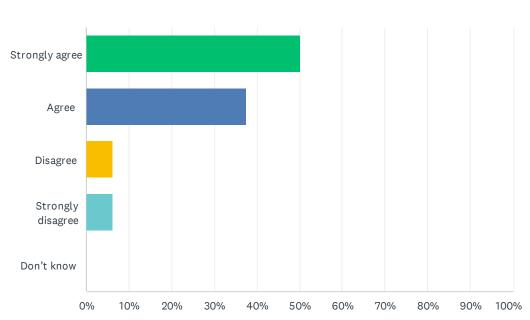
# Q4 As a result of being in the kindergarten program, my child's becoming ready to enter Grade 1.



ANSWER CHOICES	RESPONSES	
Strongly agree	80.00%	4
Agree	20.00%	1
Disagree	0.00%	0
Strongly disagree	0.00%	0
Don't know	0.00%	0
TOTAL		5

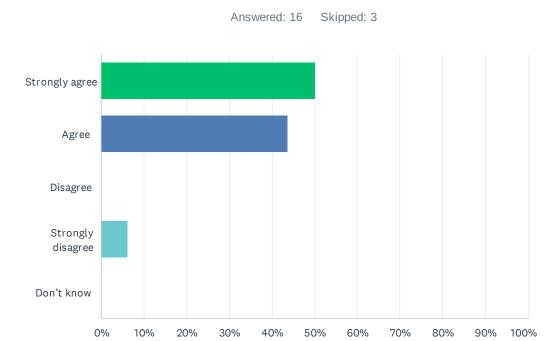
### Q5 My child's individual needs are met.





ANSWER CHOICES	RESPONSES	
Strongly agree	50.00%	8
Agree	37.50%	6
Disagree	6.25%	1
Strongly disagree	6.25%	1
Don't know	0.00%	0
TOTAL		16

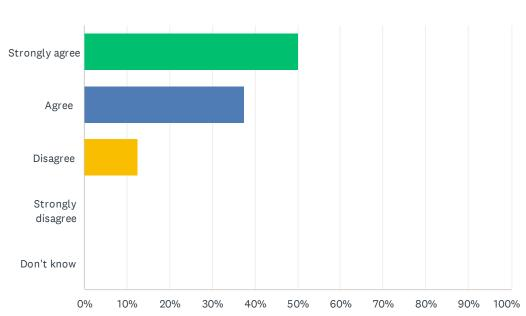
### Q6 My child's encouraged to do their best.



ANSWER CHOICES	RESPONSES	
Strongly agree	50.00%	8
Agree	43.75%	7
Disagree	0.00%	0
Strongly disagree	6.25%	1
Don't know	0.00%	0
TOTAL		16

### Q7 My child's demonstrating growth in literacy.

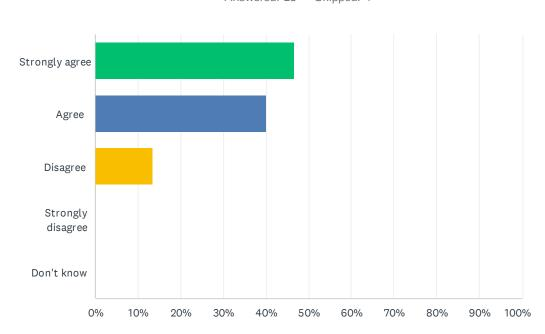




ANSWER CHOICES	RESPONSES	
Strongly agree	50.00%	8
Agree	37.50%	6
Disagree	12.50%	2
Strongly disagree	0.00%	0
Don't know	0.00%	0
TOTAL		16

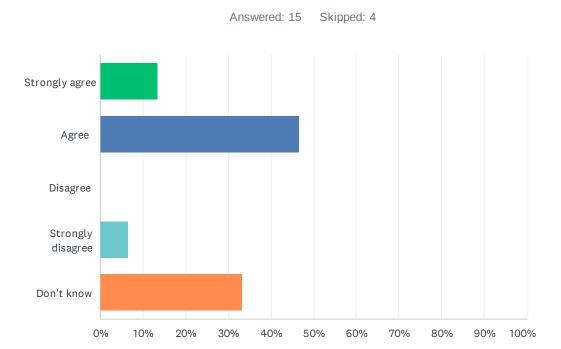
### Q8 My child's demonstrating growth in numeracy.





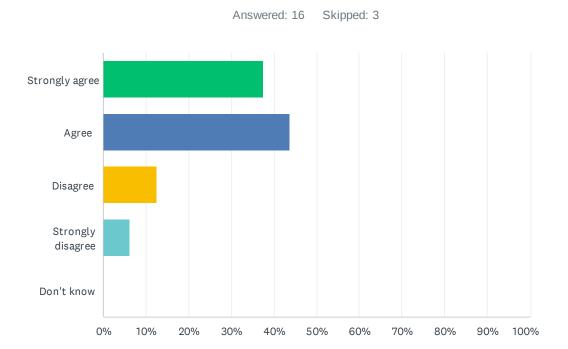
ANSWER CHOICES	RESPONSES	
Strongly agree	46.67%	7
Agree	40.00%	6
Disagree	13.33%	2
Strongly disagree	0.00%	0
Don't know	0.00%	0
TOTAL		15

# Q9 My child has an understanding of First Nations, Métis and Inuit culture and history.



ANSWER CHOICES	RESPONSES	
Strongly agree	13.33%	2
Agree	46.67%	7
Disagree	0.00%	0
Strongly disagree	6.67%	1
Don't know	33.33%	5
TOTAL		15

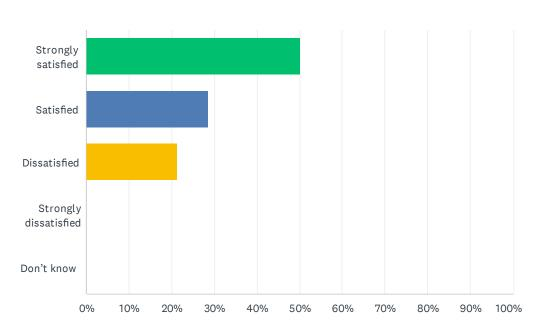
### Q10 My child's learning the knowledge, skills and attitudes necessary to be successful in life.



ANSWER CHOICES	RESPONSES	
Strongly agree	37.50%	6
Agree	43.75%	7
Disagree	12.50%	2
Strongly disagree	6.25%	1
Don't know	0.00%	0
TOTAL		16

# Q11 How satisfied are you with the quality of education your child's receiving at school?

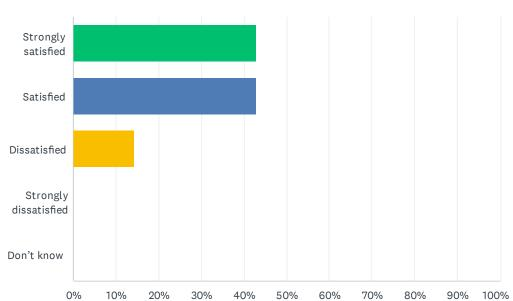




ANSWER CHOICES	RESPONSES	
Strongly satisfied	50.00%	7
Satisfied	28.57%	4
Dissatisfied	21.43%	3
Strongly dissatisfied	0.00%	0
Don't know	0.00%	0
TOTAL		14

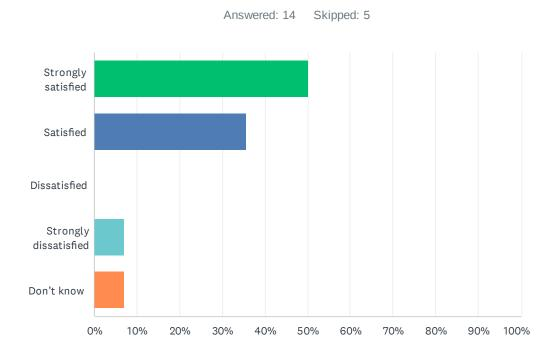
### Q12 How satisfied are you with the quality of teaching at your child's school?





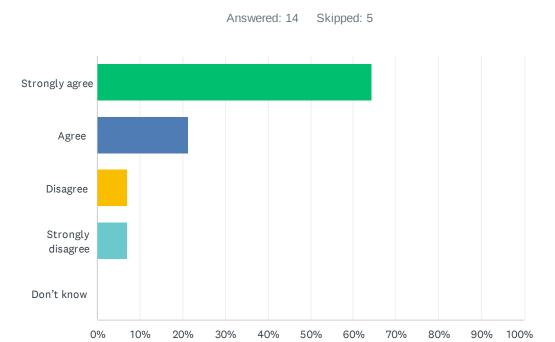
ANSWER CHOICES	RESPONSES	
Strongly satisfied	42.86%	6
Satisfied	42.86%	6
Dissatisfied	14.29%	2
Strongly dissatisfied	0.00%	0
Don't know	0.00%	0
TOTAL		14

### Q13 How satisfied are you with the leadership at your child's school?



ANSWER CHOICES	RESPONSES	
Strongly satisfied	50.00%	7
Satisfied	35.71%	5
Dissatisfied	0.00%	0
Strongly dissatisfied	7.14%	1
Don't know	7.14%	1
TOTAL		14

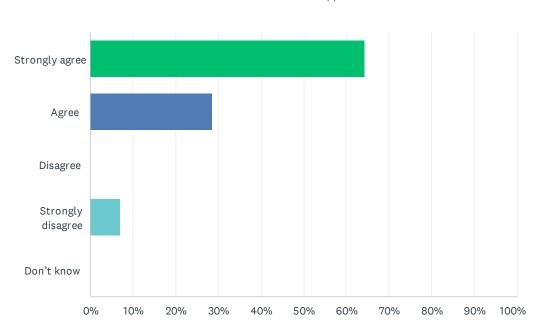
# Q14 My child's school encourages my child to be a responsible, respectful and engaged citizen.



ANSWER CHOICES	RESPONSES	
Strongly agree	64.29%	9
Agree	21.43%	3
Disagree	7.14%	1
Strongly disagree	7.14%	1
Don't know	0.00%	0
TOTAL		14

### Q15 School staff care about my child.

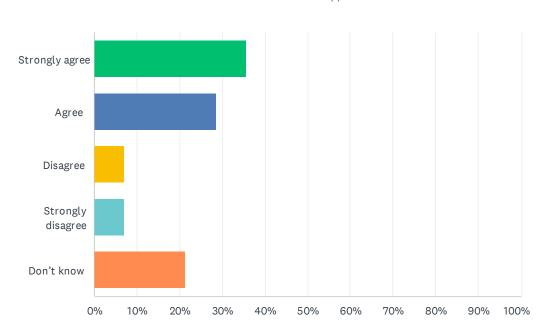




ANSWER CHOICES	RESPONSES	
Strongly agree	64.29%	9
Agree	28.57%	4
Disagree	0.00%	0
Strongly disagree	7.14%	1
Don't know	0.00%	0
TOTAL		14

### Q16 My child's school handles discipline fairly and reasonably.

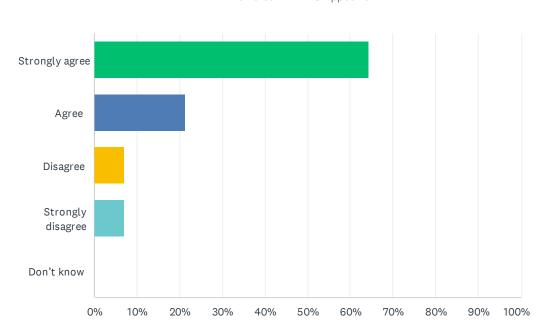




ANSWER CHOICES	RESPONSES	
Strongly agree	35.71%	5
Agree	28.57%	4
Disagree	7.14%	1
Strongly disagree	7.14%	1
Don't know	21.43%	3
TOTAL		14

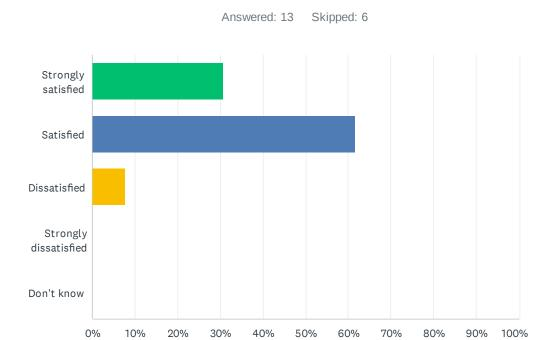
### Q17 My child's school is safe.

Answered: 14 Skipped: 5



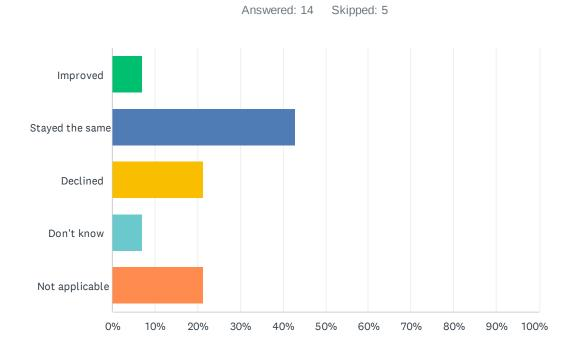
ANSWER CHOICES	RESPONSES	
Strongly agree	64.29%	9
Agree	21.43%	3
Disagree	7.14%	1
Strongly disagree	7.14%	1
Don't know	0.00%	0
TOTAL		14

# Q18 How satisfied are you with the resources available to support your child's learning?



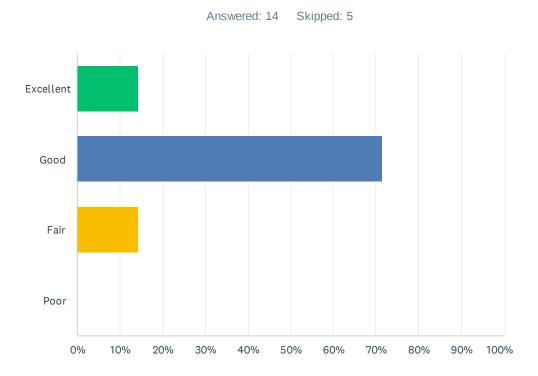
ANSWER CHOICES	RESPONSES	
Strongly satisfied	30.77%	4
Satisfied	61.54%	8
Dissatisfied	7.69%	1
Strongly dissatisfied	0.00%	0
Don't know	0.00%	0
TOTAL		13

# Q19 In your opinion, has the quality of education your child's experienced improved, stayed the same or declined in the past three years?



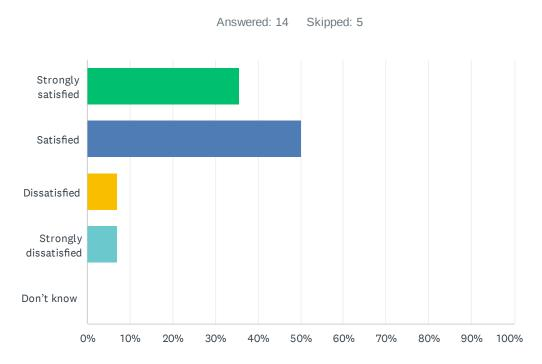
ANSWER CHOICES	RESPONSES	
Improved	7.14%	1
Stayed the same	42.86%	6
Declined	21.43%	3
Don't know	7.14%	1
Not applicable	21.43%	3
TOTAL		14

### Q20 How do you rate the physical condition of your child's school?



ANSWER CHOICES	RESPONSES	
Excellent	14.29%	2
Good	71.43%	10
Fair	14.29%	2
Poor	0.00%	0
TOTAL		14

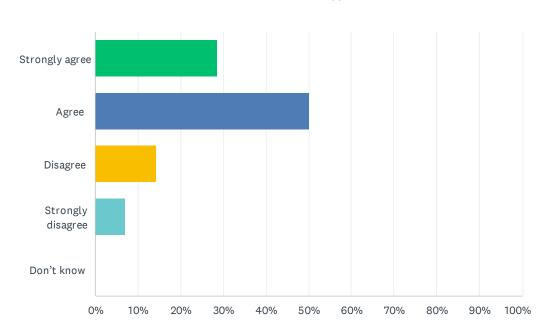
Q21 How satisfied are you with the opportunities provided to be involved in your child's education? Refer to the EIPS Parent Engagement overview for examples of involvement and engagement opportunities that help support student success.



ANSWER CHOICES	RESPONSES	
Strongly satisfied	35.71%	5
Satisfied	50.00%	7
Dissatisfied	7.14%	1
Strongly dissatisfied	7.14%	1
Don't know	0.00%	0
TOTAL	1.	4

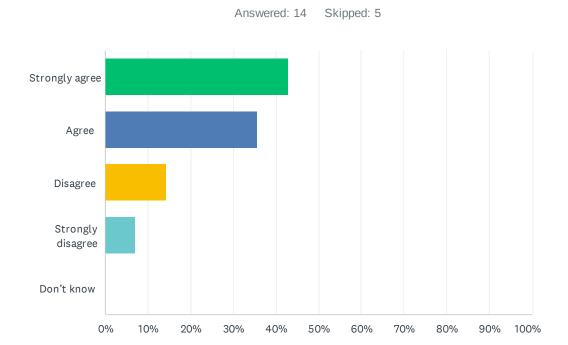
### Q22 The school keeps me informed about my child's progress and achievement.





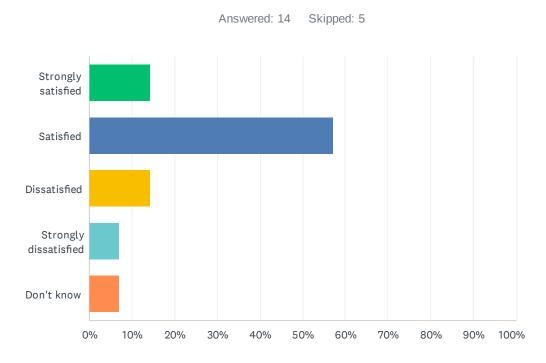
ANSWER CHOICES	RESPONSES	
Strongly agree	28.57%	4
Agree	50.00%	7
Disagree	14.29%	2
Strongly disagree	7.14%	1
Don't know	0.00%	0
TOTAL		14

### Q23 There is open and honest communication within my child's school.



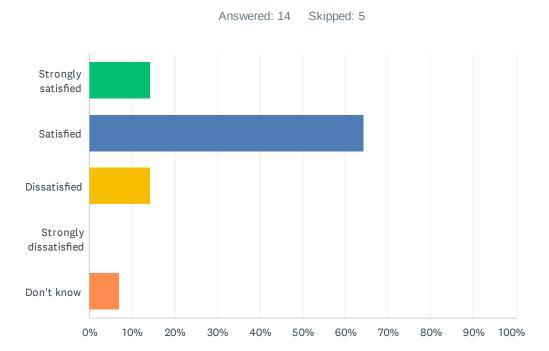
ANSWER CHOICES	RESPONSES	
Strongly agree	42.86%	6
Agree	35.71%	5
Disagree	14.29%	2
Strongly disagree	7.14%	1
Don't know	0.00%	0
TOTAL		14

# Q24 How satisfied are you with the Division's commitment to engaging stakeholders—including parents and caregivers—about matters that affect decision-making and public education?



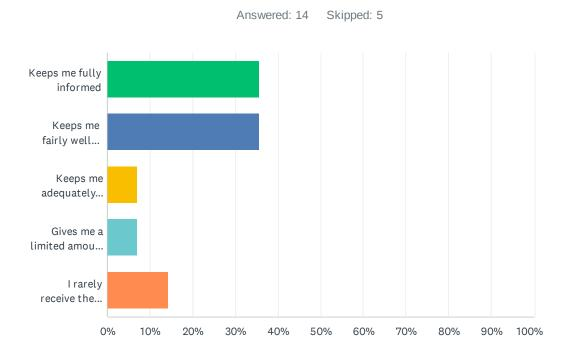
ANSWER CHOICES	RESPONSES	
Strongly satisfied	14.29%	2
Satisfied	57.14%	8
Dissatisfied	14.29%	2
Strongly dissatisfied	7.14%	1
Don't know	7.14%	1
TOTAL		14

# Q25 How satisfied are you with the Division's commitment to advocating for public education?



ANSWER CHOICES	RESPONSES	
Strongly satisfied	14.29%	2
Satisfied	64.29%	9
Dissatisfied	14.29%	2
Strongly dissatisfied	0.00%	0
Don't know	7.14%	1
TOTAL		14

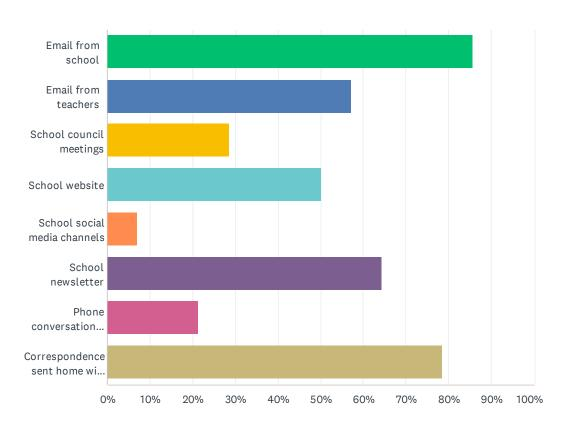
Q26 Elk Island Public Schools appreciates the opportunity to stay connected with parents about news, activities, programs and other matters of importance. What is your impression of the communication you receive from your child's school?



ANSWER CHOICES	RESPONSES	
Keeps me fully informed	35.71%	5
Keeps me fairly well informed	35.71%	5
Keeps me adequately informed	7.14%	1
Gives me a limited amount of information	7.14%	1
I rarely receive the information I need	14.29%	2
TOTAL		14

### Q27 Do you regularly make use of the following to keep up to date on school activities, programs, etc.? Check all that apply.

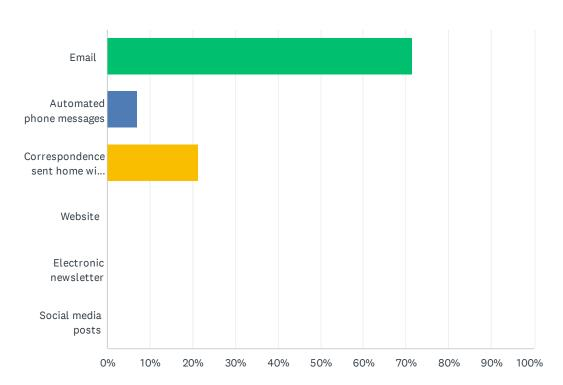
Answered: 14 Skipped: 5



ANSWER CHOICES	RESPONSES	
Email from school	85.71%	12
Email from teachers	57.14%	8
School council meetings	28.57%	4
School website	50.00%	7
School social media channels	7.14%	1
School newsletter	64.29%	9
Phone conversations with the school or teachers	21.43%	3
Correspondence sent home with my child	78.57%	11
Total Respondents: 14		

### Q28 What is your most preferred method of communication from the school and Division?

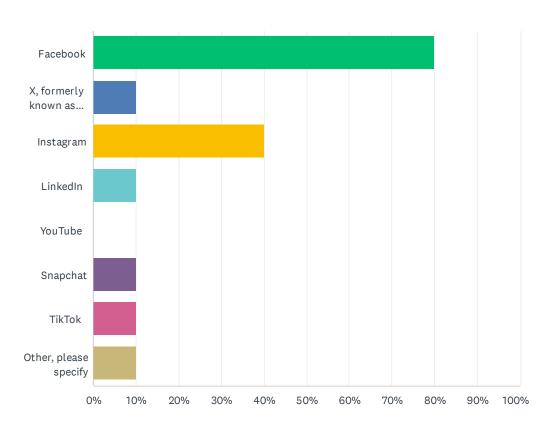




ANSWER CHOICES	RESPONSES	
Email	71.43%	10
Automated phone messages	7.14%	1
Correspondence sent home with my child	21.43%	3
Website	0.00%	0
Electronic newsletter	0.00%	0
Social media posts	0.00%	0
TOTAL		14

### Q29 The Division and schools often share news and information on social media. Which of the following platforms do you use? Check all that apply.





ANSWER CHOICES	RESPONSES	
Facebook	80.00%	8
X, formerly known as Twitter	10.00%	1
Instagram	40.00%	4
LinkedIn	10.00%	1
YouTube	0.00%	0
Snapchat	10.00%	1
TikTok	10.00%	1
Other, please specify	10.00%	1
Total Respondents: 10		